## Secure Development Processes

SecAppDev 2008

Copyright© 2008 KRvW Associates, LLC

### What's the problem?

- Writing *secure* software is tough
- Newcomers often are overwhelmed
  - Fear of making mistakes can hinder
- Tend to delve into security superficially
  - Pen testing
  - Purchase a source code analyzer

- Business needs software dev to be
  - Predictable
  - Repeatable
  - Reliable
- This can drive the need for a solid process
  - Consistently applied

### **Consider a Secure SDLC**

- Several to choose from
- Enough good in each to consider all
  - Look carefully at each author's perspective
- Apply consistently and measure



### Who are the players?

#### • Microsoft

- Secure Development Lifecycle
- "The Security Development Lifecycle," Michael Howard and Steve Lipner, Microsoft Press, ISBN 978-0-7356-2214-2
- Cigital
  - "Touchpoint" process
  - "Software Security: Building Security In," Gary McGraw, Addison-Wesley, ISBN 0-321-35670-5
  - <u>http://BuildSecurityIn.US-CERT.gov</u>
- OWASP
  - Comprehensive Lightweight Application Security Process (CLASP)
  - <u>http://www.owasp.org/index.php/OWASP\_CLASP\_Project</u>

### **MS-SDL** Overview

### Consists of 12 stages

- Stage 0: Education and awareness
- Stage 1: Project inception
- Stage 2: Define and follow design best practices
- Stage 3: Product risk assessment
- Stage 4: Risk analysis
- Stage 5: Creating security documents, tools, and best practices for customers
- Stage 6: Secure coding policies

### MS-SDL Overview, cont'd

- Stage 7: Secure testing policies
- Stage 8: The security push
- Stage 9: The final security review
- Stage 10: Security response planning
- Stage 11: Product release
- Stage 12: Security response execution

# Stage 0: Education and Awareness

- Good stuff, make sure your developers understand what needs to be done and why
- Knowledge management should include
  - Attacks and how to prevent, detect, respond
  - Language pitfalls
  - Secure design patterns
  - How to apply the SDLC
- Developers should get annual training
  - Novice through expert

### **Stage 1: Project Inception**

- Decide on each of the following:
  - Should app be written to SDL?
  - Security advisor
  - Security leadership team
    - Roles, responsibilities, expectations
  - Bug tracking process
  - "Bug bar"

### **Stage 2: Design Best Practices**

Define and follow, based on
 Secure design principles

 Think Saltzer and Schroeder
 Attack surface analysis and reduction

### Stage 3: Product Risk Assessment

- Analyze the product's functions and their "danger" levels
  - Use their sample questionnaire as a starting point
- Determine the privacy impact
- How much effort should be applied?

### Stage 4: Risk Analysis

- This one really comes down to
  - Threat modeling
  - Using threat model to aid code review
  - Using threat model to aid testing
  - Determine key success factors and metrics
- Guided by
  - STRIDE (Spoofing, Tampering, Repudiation, Info disclosure, DoS, Elevation)
  - DREAD (Damage, Reproducibility, Exploitability, Affected Users, Discoverability)

### **Stage 5: Customer focus**

- Creating security documents, tools, and best practices for customers
  - Help your customers run your application securely
  - Security features, settings, file access controls, etc.

# Stage 6: Secure Coding Policies

- Ensure each of the following
  - Use latest compiler, library, and features
  - Do source code analysis (with tools)
  - Avoid banned functions (and don't re-invent them)
  - Avoid exploitable constructs or designs
  - Follow a secure coding checklist

# Stage 7: Secure Testing Policies

- Basically, get (way) beyond the penetration test
  - Fuzzing
  - Penetration testing
  - Run-time verification
  - Update threat models
  - Update attack surface

### Stage 8: The Security Push

- Basically, a concerted effort to ensure everything was done right, just before launch
  - Check and double check everything

### **Stage 9: Final Security Review**

- Fundamentally, answer whether the product is ready to ship
  - Validate unfixed bugs (and why)
  - Verify we did all that other stuff
  - Team sign-off

## Stage 10: Security Response Planning

- What do we do when things go wrong?
  - Specifically, the *dev* team
  - Plan for it
  - Designate the team
  - Ensure facilities are available

### Stage 11: Product Release

- Does it dump core? Ship it!
- Final coordination of product security issues
  - Product support staff ready?
  - Update server functional?

### Stage 12: Security Response Execution

Follow the plan

Don't (kernel) panic

Iterate as necessary
Capture lessons learned
Feedback loop to product dev team

## Cigital's "Touchpoints"

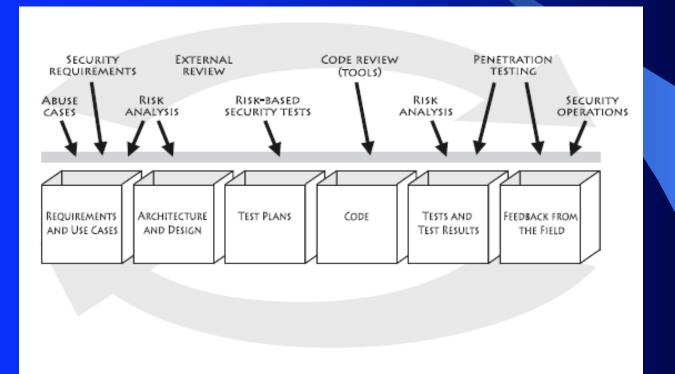
- Built by McGraw et al over time
  - Perspective is consulting services
- Consists of three pillars
  - Risk management
  - Knowledge
  - Touchpoints



### **Artifact-driven**

- Touchpoints represent process-agnostic reviews that can be done on each dev artifact
  - Enables the security effort to adapt to any SDLC methodology
- Guiding principle is to not change dev process, but to deeply integrate with it

### The Touchpoints



Copyright© 2008 KRvW Associates, LLC

### **Touchpoint 1: Code review**

- Code review is a necessary evil
- Better coding practices make the job easier
- Automated tools help catch silly errors

#### - Fortify/dev (Cigital rules)

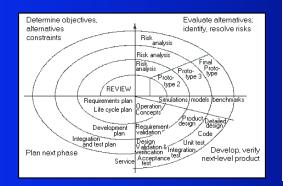
🗅 🕒 🗳 🕰 🐷										
Thomeseric ages try base component empaced homeseric haps try/Binding Exception, Java			/howe/entk/tapestry/engine/Kawespace.java							
Atome/erit/tapestry/ActionListener.java Atome/erit/tapestry/ActionListener.java Atome/erit/tapestry/IAsset.java	258 259	)		ification.getSe				Ê		
/home/erik/tapestry/IBeanProvider.java	260 • 261	public I	Library5	secification ge	etSpect frication	0				
/home/erik/tapestry/IBinding.java	201	2011	n saec	fication:						
/home/erik/tapestry/lComponent.java /home/erik/tapestry/lDirect.java	263	) 1								_
/home/enil/tapestry/iDirect.java /home/enil/tapestry/iEngine.java	264				2 17:55:36 PST 200		Scan Start: De			
/home/erik/tapestry/IExternalPage.java	265	private		s listed: 4247 of 4			Scan Finish: De			
/home/erik/tapestry/IForm.java	200	- <sup>6</sup> 17	Status		File Name 🔻	Une	Name		Severity	Analysi
/home/erik/tapestry/lLocatable.java	268				IdAllocator java		NameGenerato	INIT-01		
/home/erik/tapestry/ILocation.java	269	- 1			IdAllocator. java		dAllocator		High	
/home/erik/tapestry/lLocationHolder.java	270	Str			IdAllocator.java		dAllocator		Low	
/home/erik/tapestry/IMarkup/Writer.java	271		Not	/home/erik/t	IdAllocator java	78	NameGenerato	FIN-02	High	
/home/enk/tapestry/IMessages.java	272	11	Not	/home/erik/t	IdAllocator. Java	76	NameGenerator	SER-01	Low	
/home/erik/tapestry/INamespace.java	273		Not	/home/erik/t	IdAllocator.java	72	dAllocator	FIN-05	High	
/home/erik/tapestry/IPage.java	274	17	Not	/home/erik/t	iciAllocator java	98	dAllocator; allo.	FIN-04	High	
/home/erik/tapestry/IRender.java	275		Not	/home/erik/t	IdAllocator Java	74	dAllocator:	FIN-02	High	
/home/erik/tapestry/IRequestCycle.java	276	1	Not	/home/erik/t	Idellocator.java	72	dAllocator	SER-01	Low	
thomelank is nos touli Resourced or ation inva	277	ret			IdAllocator java	127	dAllocator::clear	FIN-04	High	
- Management of the second sec	278				IdAllocator Java	76	NameGenerator	CLN-02	Low	
Source Files Include Directories Scans	1000	•			IdAllocator.java		NameGenerator	SER-05	Low	
<scanner> /home/erik/tabestry/wml/Card.java, Issi</scanner>	<i>i</i> es = 5				IfRule java	79	Rule: endEem.	FIN-04	High	
<scanner> /home/erik/tapestry/wml/Deck.java, Iss</scanner>					IfRule java		'Rule	SER-01	Low	
<scanner> /home/erik/tapestry/wml/Do.java, Issue</scanner>				/home/erik/t			Rule: startEle	EIN-04	High	
<scanner> /home/erit/tapestry/wml/Go.java, Issue</scanner>					IfRule.java		Rule		Low	
<scanner> /home/erik/tapestry/wml/GoLinkRender</scanner>		sues = 8			IfRule java		"Rule: condition		High	
<scanner> /home/erik/tapestry/wml/Image.java, Is</scanner>					IfRule java		Fule		Low	
<scanner> /home/erik/tapestry/wml/Input.iava. Iss</scanner>	ues = 6				IfRule java		Fule	EIN-05	High	
Concern descenteril because in a little on the ball the	dealine .	Lanua - T-			ifToken java		Token write	FIN-04	High	

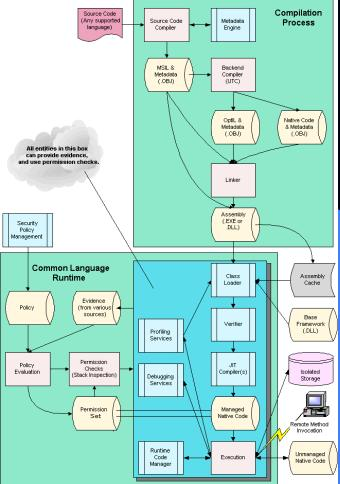
Copyright© 2008 KRvW Associates, LLC

- Implementation errors do matter
  - Buffer overflows can be uncovered with static analysis
  - Fortify SCA
    - Over 500 C/C++ rules
    - Over 100 Java rules
- Tracing back from vulnerable location to input is critical
  - Software exploits
  - Attacking code

# Touchpoint 2: Architectural risk analysis

- Build a one page white board design model
- Use hypothesis testing to categorize risks
  - Threat modeling/Attack patterns
- Rank risks
- Tie to business context
- Suggest fixes
- Repeat





Copyright© 2008 KRvW Associates, LLC

### **Touchpoint 3: Penetration testing**

- A very good idea since software is bound in an environment
- How does the complete system work in practice?
  - Interaction with network security mechanisms
  - Firewalls
  - Applied cryptography
- Penetration testing should be driven by risks uncovered throughout the lifecycle
- Not a silver bullet!



### **Touchpoint 4: Security testing**

#### • Test security functionality

- Cover non-functional requirements
- Security software probing

#### • Risk-based testing

- Use architectural risk analysis results to drive scenario-based testing
- Concentrate on what "you can't do"
- Think like an attacker
- Informed red teaming

### **Touchpoint 5: Abuse cases**

- Use cases formalize normative behavior (and assume correct usage)
- Describing non-normative behavior is a good idea
  - Prepare for abnormal behavior (attack)
  - Misuse or abuse cases do this
  - Uncover exceptional cases
- Leverage the fact that designers know more about their system than potential attackers do
- Document explicitly what the software will do in the face of illegitimate use
- Think like an attacker!

# Touchpoint 6: Security requirements

- Some security functionality maps naturally to clear requirements
  - Medical data should be cryptographically protected
  - Strongly authenticate users
  - Meet GLBA regulatory guidelines

- But do not forget that security is an emergent property of a complete system
  - An attacker needs to find only one hole
  - "Do not allow buffer overflows" is not much of a requirement!
  - "Make it secure" is vague

# Touchpoint 7: Security operations

- Use your resources!
- Network security people know an awful lot about real attacks
- Involve knowledgeable security people in as many touchpoint activities as possible
- Fine tune the deployed environment to the specific needs of your application
  - "Standard OS build" process is not enough

# **OWASP's CLASP**

- Built on seven best practices
  - Institute awareness programs
  - Perform application assessments
  - Capture security requirements
  - Implement secure dev processes
  - Build vulnerability remediation procedures
  - Define and monitor metrics
  - Publish operational security guidelines

# **OWASP's CLASP**

- Built on seven best practices
  - Institute awareness programs
  - Perform application assessments
  - Capture security requirements
  - Implement secure dev processes
  - Build vulnerability remediation procedures
  - Define and monitor metrics
  - Publish operational security guidelines

### Documentation

- CLASP is open source and available for download:
  - <u>http://www.list.org/~chandra/clasp/OWASP-</u> <u>CLASP.zip</u>

### The Good

### • Microsoft

- Roles and responsibilities
- Planning for incidents
- Customer tips
- Positive practices
- Testing

- Cigital
  - Review-based
  - Depth of ARA
  - Code reviews
- OWASP
  - Free and open
  - Security requirements
  - Metrics


### The Not-So-Good

- Microsoft
  - Pretty heavy
  - Designed for MS
- Cigital
  - Review-centric
  - Light on positive practices

- OWASP
  - Lots of details yet to be finished

### **Considerations in Choosing**

- One size does NOT fit all
- Cultural issues
  - Dev org size
  - How "process heavy" are you now?
  - Across entire organization



### Plan Your Own Hybrid

- Look at each process
- Which components are likely to work best *for you*?
  - Feasibility is vital
  - Sometimes *best* isn't better
- Think things through carefully



### **Plan of Action**

- What is in place now?
- Target process
- Gap analysis
- Chart a course
  - Small steps
  - Defect data helps to prioritize steps
- Buy-in is essential




### **Other Considerations**

- Designate a lead
  - Be available to answer questions
- Document your process
- Provide clear guidelines on how to implement
- Some developers "allergic" to process

- Allow for feedback
  - Adapt as necessary
- Publish results
  - Tips and pitfalls
  - Case studies
- Applying consistently is important
- None of this will happen by itself

### Kenneth R. van Wyk KRvW Associates, LLC

### <u>Ken@KRvW.com</u> http://www.KRvW.com



Copyright© 2008 KRvW Associates, LLC